Underground Solution Specialists for Reactive Soils

STORM PLASTICS



EXPANDA JOINT

100mm DWV W

SWIVEL JOINT

WI

STORM PLASTICS (SA) PTY LTD

MANUFACTURERS OF SPECIALISED PLUMBING PRODUCTS

For Technical Enquiries Contact: Storm Plastics (SA) Pty Ltd • Phone: (08) 8374 3277 • Fax: (08) 8374 3279 Email: info@stormplastics.com.au • Website: www.stormplastics.com.au



AS/NZS ISO 9001:2008 REGN. NO. 1274

WaterMark Certified Products

MP52 – 2001 Spec 005 Sanitary Plumbing Pipes and Pipe Fittings (related Standards AS/NZS 1260 - 2002, PVC-U Fittings for Drain, Waste and Vent Applications)

DWV Expanda Joints

100mm M&F DWV Expanda Joint allowing up to 150mm movement Code: DW100150



100mm M&F DWV

Expanda Joint Taped with Expanda tape allowing up to 150mm movement Code: DW100150T



DWV Expansion Bends

100mm F&F x 45° Fabricated DWV Expansion Bend allowing up to 155mm movement Code: DW10045155

100mm F&F x 45°

Fabricated DWV

Expansion Bend allowing up to

240mm movement

Code: DW10045240



i = W

100mm F&F x 90° Fabricated DWV Expansion Bend allowing up to

155mm movement Code: DW10090155

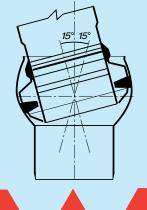
100mm F&F x 90° Fabricated DWV Expansion Bend allowing up to 240mm movement Code: DW10090240



DWV Swivel Expansion Joints

100mm M&F DWV Swivel Expansion Joint allows +/- 15° rotation and 50mm expansion Code: SJ10015







WaterMark Spec 005 Lic 20081 SAI Global 150mm M&F DWV Swivel Expansion Joint allows +/- 15° rotation and 60mm expansion



<section-header>

Expanda Joints provide for longitudinal movement (flexibility) in a drainage system when installed correctly. Specialised care is required to determine the most suitable location to install Expanda Joints into a drainage system. Expanda Joints are high performance low cost fittings, manufactured to tolerances that ensure an effective seal and a long service life aimed at alleviating the stresses likely to be imposed upon drainage systems. The 100mm DWV Expanda Joints have **"WaterMark" Certification**, a level of quality recognised by participating Australian Water Authorities. And although such accreditation is not required for the Expanda Joint fittings used in stormwater drainage applications, they are manufactured to the same high performance standards. Expanda Joints can be used in vertical or horizontal positions as a repair fitting or as a drainage fitting to accommodate expansion or contraction above or below ground.

Soil Engineers widely acclaim the use of Expanda Joint fittings, in conjunction with Storm Plastics Swivel Joint fittings, for drainage installations where 'reactive soils' are a concern.

Due to the extremes in temperature in Australia and the prevalence of reactive soils, Storm Plastics (SA) Pty Ltd recommends that provision be made for movement in the design and installation of all PVC-U drainage systems without exception, i.e., Soil Site Classes A, S, M, H, E and P. See Site Classifications on PAGE 5 of this brochure.

GENERAL ADVICE

The "Expanda Joint," being a flexible fitting, does need extra care and attention for maximum performance. For the benefit of the installer, a removable cardboard spacer is inserted into the bottom of the main socket section. This spacer should only be removed at the time of installation. In the event that it is displaced prior to installation (when held in storage), it is important that there should always be a gap of not less than 20mm between the end of the spigot and the bottom of the socket.

At the time of installation the spacer is to be removed and the spigot pushed home to the bottom of the socket then immediately withdrawn to the nominated working position. The working position for the Expanda Joint should be set half way or as nominated by the site Soils Engineer.

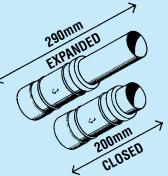


90mm STORMWATER EXPANDA JOINT

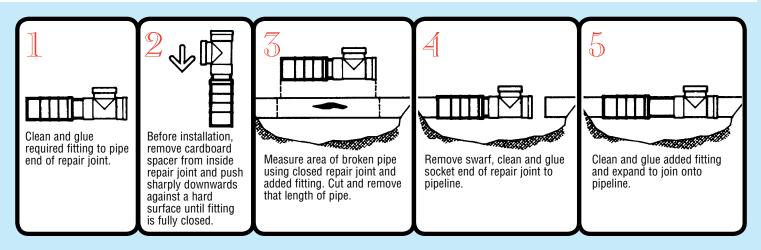
Code ST9090

A flexible water-tight repair fitting also designed to comply with Engineers soil reports when flexible connections are specified.

Allows approximately 90mm longitudinal movement. Fitting measures 290mm open, 200mm closed.



GUIDELINES FOR USE OF THE **EXPANDA JOINT** FOR CUT-INS, REPAIR AND STACK WORK



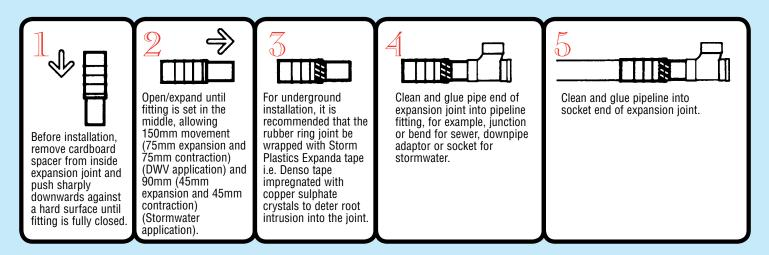
To allow for future soil movement it is preferable that the **EXPANDA JOINT** is not fully expanded.

Previous methods of repair have been considered "difficult", "inadequate", "inefficient" and "risky" by some government authorities, astute plumbers, drainlayers and many construction designers.

The **EXPANDA JOINT** removes the difficulty. It is most adequate and efficient and when installed correctly, ensures a water-tight seal with allowance for soil movement, which may have been the cause of the original break.

GUIDELINES FOR USE OF THE **EXPANDA JOINT** AS A FLEXIBLE COUPLING IN PLUMBING AND DRAINAGE INSTALLATIONS

Ref. AS 2870-1996 Sections 5.5.4 (b) and 6.6 (f)



Current sales of the **EXPANDA JOINT** throughout Australia confirms the demand for Sewer and Stormwater fittings which incorporate flexibility for movement in reactive soils.

The **EXPANDA JOINT** is also being used extensively in repair because they are a quick, easy and cost-effective method of cutting in to an existing drainage installation.

TECHNICAL NOTES – DWV SWIVEL JOINT ASSEMBLIES

M&F DWV Swivel Expansion Joints



100mm *Code SJ10015*

Allows approximately 50mm longitudinal movement. Fitting measures 325mm open, 275mm closed.

150mm Code SJ15015

Allows approximately 60mm longitudinal movement. Fitting measures 435mm open, 375mm closed.

An M&F flexible DWV "swivel" joint capable of rotating +/- 15° allowing stress free installation while at the same time providing flexibility at normally fixed positions to compensate for natural movement of the soil. Wrapped in a waterproofing membrane with copper sulphate inside to deter root intrusion. For underground application only.

Storm Plastics (SA) Pty Ltd introduced 100mm and 150mm Swivel Joint assemblies into the Australian market in 1993 to complement their range of Expanda Joints which only provided movement (flexibility) in a longitudinal direction.

The availability of the Swivel Joint assembly, with a longitudinal expansion / sliding joint, has provided the additional flexibility necessary for underground drainage systems to work more closely with the forces of Nature.

The Swivel Joint assembly, with a rotational capability of 360° and an angular deflection to 15° from its axis, combined with the longitudinal expansion / contraction component has become a much sought after compact combination unit.

It is of importance to note that Swivel Joint assemblies are not intended to be used as a bend or for a change in direction in a drainage system beyond three (3) degrees.

The Swivel Joint assembly in combination with the Expanda Joint have permitted Soil Engineers to overcome many of the problems associated with reactive soils and the structural damage caused. The movement associated with reactive soils varies considerably depending on the conditions prevailing. To generalise, when it moves it does so simultaneously in a horizontal and vertical plane, not unlike a wave action in slow motion as it expands / contracts and will inflict extreme forces upon anything before it. It is a natural force which is almost impossible to counteract without incurring considerable expense. The outcome of such events frequently cause distortion damage to drainage systems and building structures. Broken pipework, cracked walls and concrete floors are a typical outcome. The effects are well recorded throughout the nation by insurance companies, engineers and builders alike.

It has been proven with the passage of time that the Storm Plastics range of "swivel" and "expansion" joints, when installed correctly, will provide flexibility to a pipework system and prevent breakages.

To achieve maximum performance benefits, Storm Plastics recommends that swivel and expansion joints be installed in the drainage system as instructed by a competent Soils Engineer conversant with the type of soil likely to be encountered at the work site.

Due to the extremes in temperature in Australia and the prevalence of reactive soils, Storm Plastics (SA) Pty Ltd recommends that provision be made for movement in the design and installation of all PVC-U drainage systems without exception, i.e., Soil Site Classes A, S, M, H, E and P.

REACTIVE SOILS

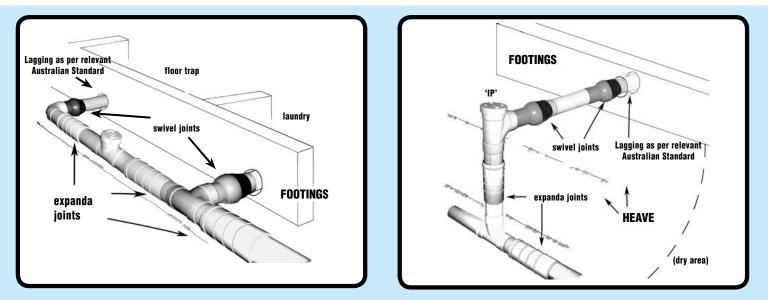
"SITE CLASSIFICATIONS" (In brief)

Class Class	А S	0-10mm 10-20mm	Little or no ground moveme Slightly Reactive.	nt (Non-reactive).		
Class	Μ	20-40mm	Moderately Reactive.	Extending to :	Class M - D	"D" means <u>D</u> eep seasonal
Class	Н	40-70mm	Highly reactive.	Extending to :	Class H - D	
Class	Е	70+mm	Extremely reactive.	Extending to :	Class E - D	moisture variations.
Class	Р		Applies to "Problem sites" (eg., filled soil or pote	ntial to collapse).	special provisions apply.

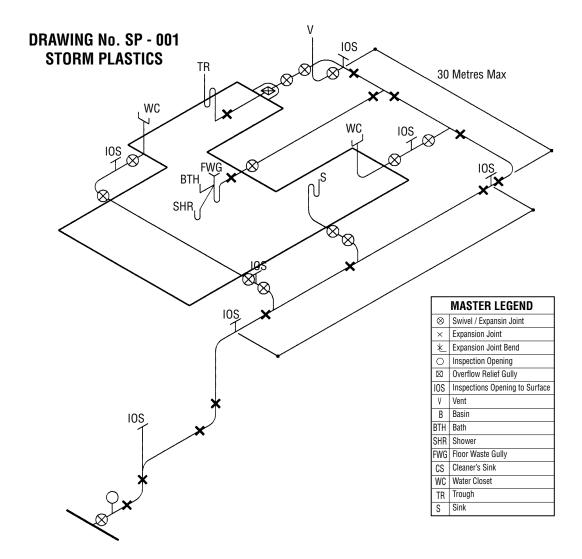
IN GENERAL TERMS reactive soils expand and contract (move), in accordance with the moisture content. Example, from a dry state to a saturated state: Class "M" may move 40mm – Class "H" 70mm – Class "E" in excess of 70mm. For allotments containing reactive soils classified as H, E, H - D or E - D it is a mandatory requirement for compliance with AS

2870 - 1996, Section 5 Clause 5.5.4, that stormwater and sewer, Drain Waste and Vent (DWV) pipes be lagged through external footings and <u>flexible</u> connections be provided adjacent to the footings prior to connection to the drainage system. (AS 2870 - 1996 also contains further useful information relevant to the preparation and ongoing maintenance of work sites prior to and after construction has taken place to minimise the effects of reactive soils and subsequent damage.)

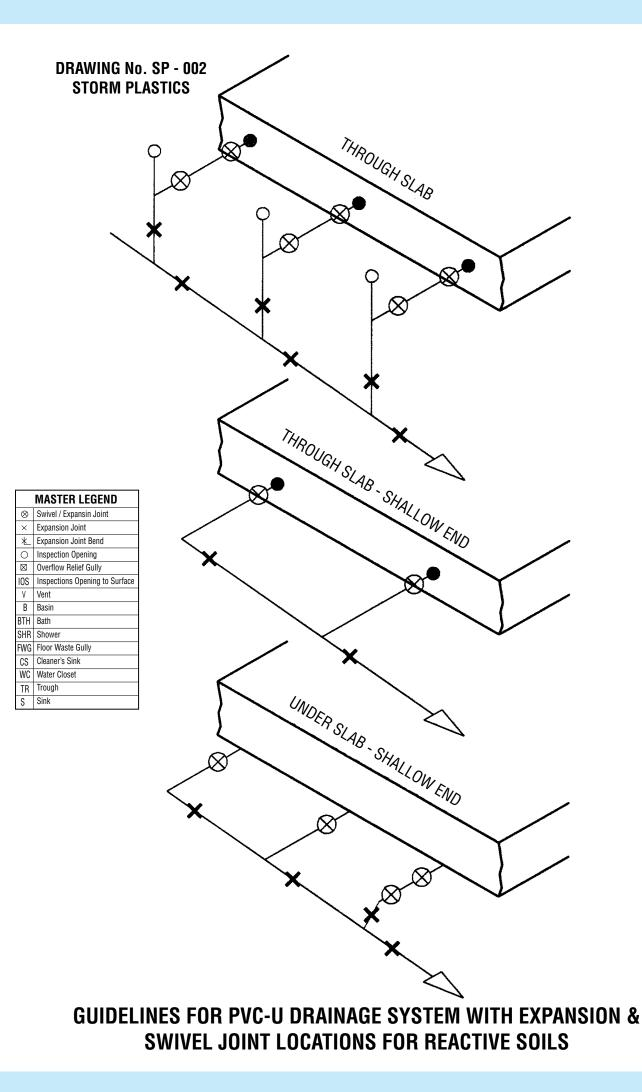
GUIDELINES OF SEWER DRAINAGE LAYOUT USING EXPANDA and SWIVEL JOINTS



RESIDENTIAL ELEVATED SITE



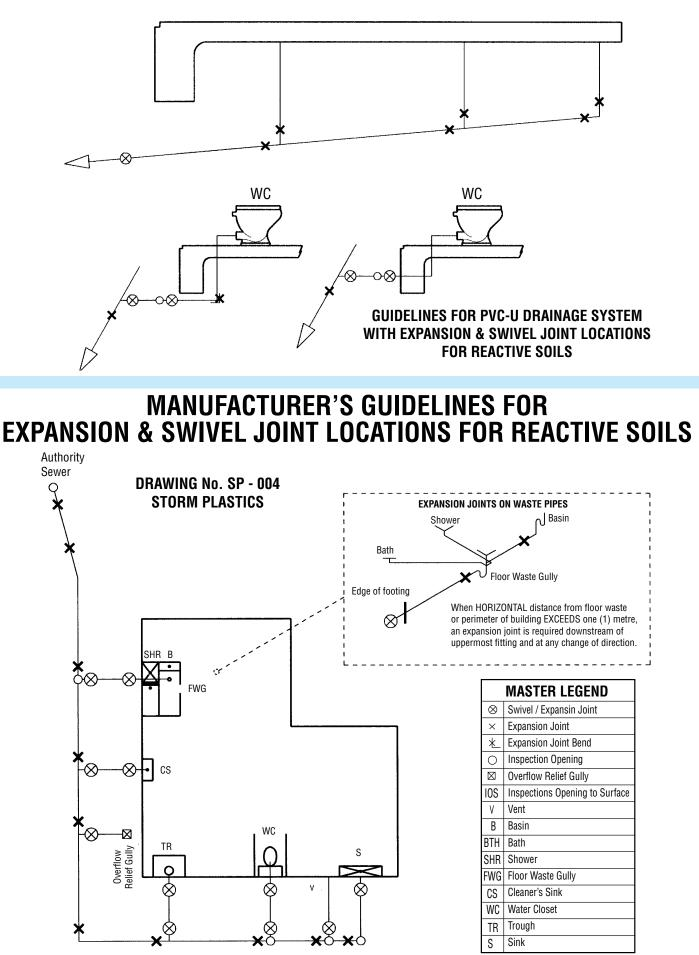
GUIDELINES FOR PVC-U DRAINAGE SYSTEM WITH EXPANSION & SWIVEL JOINT LOCATIONS FOR REACTIVE SOILS



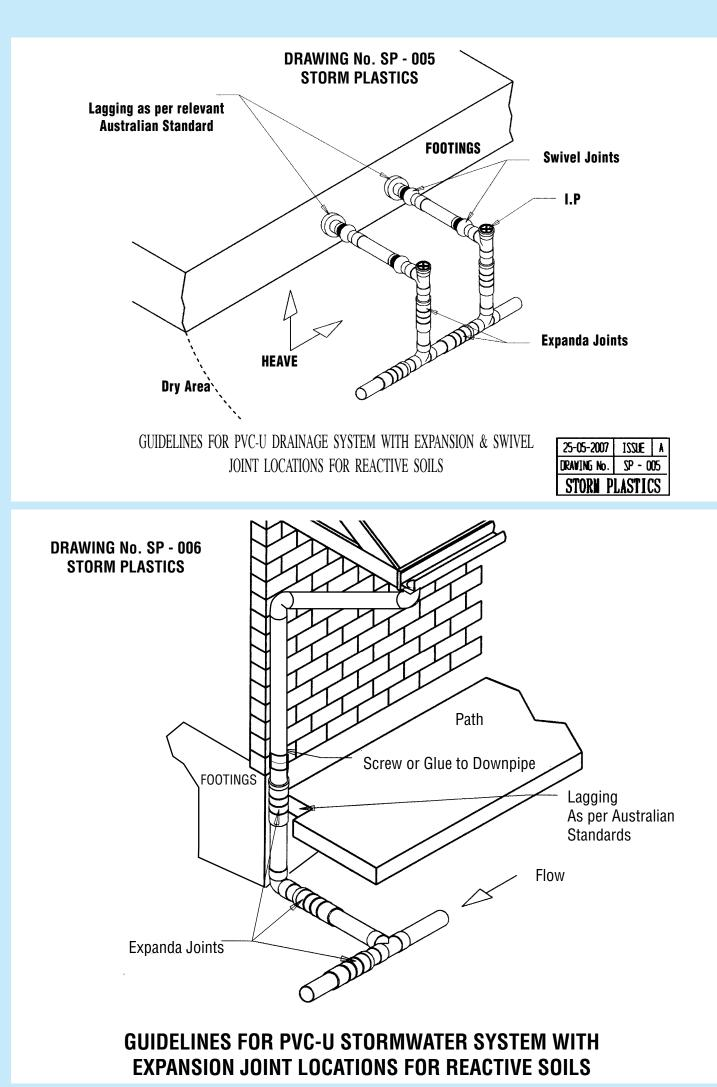
Page 7

UNDER SLAB INTERNAL DRAINS

DRAWING No. SP - 003 Storm plastics



RESIDENTIAL INSTALLATION



Page 9

Fabricated DWV Expansion Bends





Size	Code	Expansion	Open	Closed
40	DW4080	80mm	290mm	210mm
50	DW5080	80	310	230
65	DW65120	120	395	275
80	DW80150	150	515	365
100	DW100280	280	720	440
150	DW150240	240	790	550

M&F DWV Taped Expansion Joints wrapped with Expanda tape







Size	Code	Expansion	Measures
100	DW10040	40mm	225mm
100	DW100100SST	100	320
100	DW100150T	150	380
100	DW100280T	280	580
150	DW15060	60	315

225mm DWV Fabricated Expansion Couplings & Joints



)	Size	Code	Expansion	Measure	s
	225	DWS225150	150mm	270mm	
	225	DWC225210	210	390	
)				Open	Closed
	225	DWEJ225210	210mm	750mm	540mm
	225	DWER225345	345	1015	670

Page 10

Floor Flanges



Code	Size	Code	Size
FF40	40mm	FF80	80mm
FF50	50mm		100mm
FF65	65mm		10011111

REQUIRED.

100mm x 90mm **M & F Stormwater Reducer**

Code ST10090 Simple and cost effective method of



reducing stormwater pipe from 100mm to 90mm. FITS PIPE TO PIPE - NO SOCKET

Expanda Tape

Code ET10440 and ET12440



10 or 12 strips per pack of 440mm x 75mm anti corrosion tape impregnated with copper sulphate crystals on clear plumbers joining tape. For on site application to comply with Water Authority or Engineers recommendations.

FABRICATIONS

Plastic Welded Fabrications from PVC Sheet or Pipe (made to order) We also manufacture PVC Neutraliser Tanks If you have a requirement for a specialised Stormwater or DWV fitting, ask your plumbing outlet to order it for you. They will advise you on availability and price and on receiving a confirmed

order, will give you a confirmed delivery date.



Various Size PVC Downpipe Adaptors (made to order).

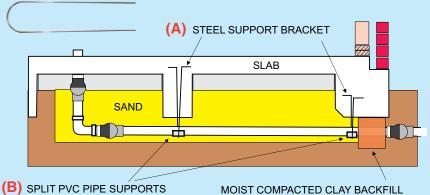


72mm x 127mm x 100mm pipe

230mm x 115mm x 150mm pipe

210mm x 210mm x 225mm socket

Plastic Coated Steel Support Brackets to suspend drain under foundation, 750mm or 1500mm long



Puddle Flange for suspended floors

Code PF80M or PF80F

With provision for screwing to timber floor and can be fixed to concrete floor prior to connection to pipework. Male or female.

Fine Fit Adaptor 75mm GALV / 90mm PVC STORMWATER

Code ST7590

A purpose built PVC stormwater adaptor that makes the installers job faster, innovative, neater and efficient (FINE).

It has been manufactured to fine tolerances that cater for the variations in the outside diameter of 75mm galvanised iron downpipe as the size varies along the length of the downpipe.

125ml of lubricant particularly suitable for installation

A time saving compact PVC fitting to efficiently and neatly join 75mm round galvanised iron downpipe to 90mm PVC stormwater pipe.

No longer do you need to crimp the downpipe and struggle with the two ends until finally you squeeze the downpipe inside the fitting!

Expanda Lube

of rubber ring joints in stacks and drains.

Code EL125



Plaster/Solids Trap





Code	Size
SB75075	for up to 65mm pipe
SB750120	for up to 100mm pipe
SB750175	for up to 150mm pipe
SB150075	for up to 65mm pipe
SB1500120	for up to 100mm pipe
SB1500175	for up to 150mm pipe

- A 6mm diameter plastic coated steel support bracket at 1200mm max CTS bent over 200mm each leg and cut plastic coating from the bent section.
- B Cut a 50mm section of same diameter sewer pipe being suspended, split along its length and cup onto underside of sewer pipe at each bracket location.

Silt Traps Complete with Increment, Lid and Bucket (Fabricated Approximate Dimensions)

Size 225mm x 150mm Code S225150





150mm x 100mm Size Code S150100

Branches in riser made to order.





150mm Silt Trap Buckets

Hole Size Height Code B1503 3mm B1505 5mm B15010 10mm

350mm



225mm Silt Trap Buckets

	-		
•	Code	Hole Size	Height
	B2253	3mm	
	B2255	5mm	310mm
	B22510	10mm	
	B225SS1	.5 1.5mm S	Stainless Steel



HDPE 250mm x 110mm Silt Trap

Code S250110HDPE

Complete with stainless steel lid and bucket with 1.5mm holes.

Custom Expansion Swivel Joints

Various configurations and lengths of movement made to order as per customers' requirements

Size	Code	Description WaterMark
100	EXTEJ100	100mm DWV Extended Expansion Joint PVC-U
100	SJ/EXTEJ100	100mm DWV Swivel/Extended Expansion Joint PVC-U
100	DSJ/EXTEJ100	100mm DWV Double Swivel/Extended Expansion Joint PVC-U

KA21411



Available from:

FOR TECHNICAL ENQUIRIES CONTACT:



Phone (08) 8374 3277 • Fax (08) 8374 3279

Email: info@stormplastics.com.au Website: www.stormplastics.com.au

法

VISIT OUR WEB PAGE TO VIEW OUR FULL PRODUCT GUIDE All measurements in this brochure are approximate and subject to change and drawings are not to scale.